

# **TEAM INFORMATION DOCUMENT V1**





#### Welcome to the Historic Grand Prix Zandvoort 2023!

CM.com Circuit Zandvoort has a very rich history in motorsport. Once a year we celebrate this history during the Historic Grand Prix Zandvoort. At this is a special one as we are celebrating 75 years of racing history!

The Historic Grand Prix takes you back in time. It is a unique experience that goes further than just racing. From the classic cars, the clothes, the music, to the food in the food courts: the Historic Grand Prix is a lifestyle.

This year's line-up is a sweet combination of GT's, Sports Cars, Formula Cars and Touring Cars. We are very proud that the following championships are competing in the Historic Grand Prix Zandvoort:

#### Championship line-up

- Masters Racing Legends for 1966/1985 F1 cars
- Masters Sports Car Legends
- Masters Endurance Legends
- Masters Gentlemen Drivers & Pre-66 Touring
- Masters GT Trophy
- Historic Formula 3
- Historic Formula 2
- HGPCA Race for Pre 1966 Historic Grand Prix Cars
- F3 500 Owners Association
- RECO NK GT&TC 66-81 / Triumph Competition
- Hankook NK HARC 82-90

#### Demonstration line-up

- Zandvoort 75 years
- Porsche
- Force
- Clubparade
- Dutch Vintage Sports Car Club

Thank you for participating in this historic meeting. You will drive on our F1 track, just weeks before the youngsters will take over. And we are sure you will love the layout including 2 banked corners!

This document contains all important information about the Historic Grand Prix 2023. Read this document very thoroughly so there won't be any surprises. And if you have any questions, please don't hesitate to ask!

On behalf of the HGP organisation, have a great weekend!



#### Detailed time schedule Version 1

.....

## HISTORIC GRANCPRIX Version 1

Thursday 15 J	une 2023		
12:00 - 21:00	All Championships - Clothing and Helmets	Safety Check	Scrutineering Bay
12:00 - 15:00	RECO NK GT&TC 66-81 / Triumph Competition	Safety Scrutineering	Scrutineering Bay, Lane 1
12:00 - 15:00	Hankook NK HARC 82-90	Safety Scrutineering	Scrutineering Bay, Lane 2
13:00 - 20:00	All Championships	Collection of documents / licence check	Paddock Office, Parking C
15:00 - 18:00	Masters Racing Legends for 1966/1985 F1 cars	Safety Scrutineering	Team Awnings
15:00 - 18:00	Masters Sports Cars Legends	Safety Scrutineering	Team Awnings
15:00 - 18:00	Masters Endurance Legends	Safety Scrutineering	Team Awnings
15:00 - 17:00	HGPCA Race for Pre 1966 Historic Grand Prix Cars	Safety Scrutineering	Scrutineering Bay, Lane 2
15:00 - 17:00	Historic Formula 3	Safety Scrutineering	Scrutineering Bay, Lane 1
17:00 - 18:00	Masters Gentlemen Drivers & Pre-66 Touring	Safety Scrutineering	Scrutineering Bay, Lane 1
17:00 - 18:00	Masters GT Trophy	Safety Scrutineering	Scrutineering Bay, Lane 2
18:00 - 18:20	Masters Series	Drivers Briefing 1	Briefing Room, next to Media Centre
19:00 - 21:00	Historic Formula 2	Safety Scrutineering	Scrutineering Bay, Lane 1
19:00 - 21:00	F3 500 Owners Association	Safety Scrutineering	Scrutineering Bay, Lane 2

Friday 16 June 2023			
07:00 - 10:00	All Championships (only pre announced drivers)	Collection of documents / licence check	Paddock Office, Parking C
07:10 - 07:30	Historic Formula 2	Drivers Briefing	Briefing Room, next to Media Centre
07:40 - 08:00	Hankook NK HARC 82-90	Drivers Briefing	Briefing Room, next to Media Centre
08:05 - 08:35	Masters GT Trophy	Qualifying, 30 minutes	
08:40 - 09:00	Masters Series	Drivers Briefing 2	Briefing Room, next to Media Centre
08:45 - 09:10	Historic Formula 2	Qualifying, 25 minutes	
09:10 - 09:30	Masters Series	Drivers Briefing 3	Briefing Room, next to Media Centre
09:20 - 09:50	Masters Endurance Legends	Qualifying 1, 30 minutes	
10:00 - 10:20	Hankook NK HARC 82-90	Qualifying, 20 minutes	
10:10 - 10:30	Historic Formula 3	Drivers Briefing	Briefing Room, next to Media Centre
10:30 - 10:55	Masters Racing Legends for 1966/1985 F1 cars	Qualifying, 25 minutes	
11:05 - 11:20	Zandvoort 75 years	Demonstration, 15 minutes	
11:30 - 11:55	Historic Formula 3	Qualifying, 25 minutes	
11:55 - 12:55	BREAK		
12:40 - 13:00	F3 500 Owners Association	Drivers Briefing	Briefing Room, next to Media Centre
12:55 - 13:10	Porsche	Demonstration, 15 minutes	
13:20 - 13:55	Masters Sports Cars Legends	Qualifying, 35 minutes	
14:05 - 14:20	F3 500 Owners Association	Qualifying, 15 minutes	
14:10 - 14:30	HGPCA Race for Pre 1966 Historic Grand Prix Cars	Drivers Briefing	Briefing Room, next to Media Centre
14:30 - 14:45	Force	Demonstration, 15 minutes	
15:05 - 15:25	Masters Racing Legends for 1966/1985 F1 cars	Race 1, 20 minutes	
15:30 - 15:50	RECO NK GT&TC 66-81 / Triumph Competition	Drivers Briefing	Briefing Room, next to Media Centre
15:35 - 16:00	HGPCA Race for Pre 1966 Historic Grand Prix Cars	Qualifying, 25 minutes	
16:10 - 16:40	Masters Endurance Legends	Qualifying 2, 30 minutes	
16:50 - 17:15	RECO NK GT&TC 66-81 / Triumph Competition	Qualifying, 30 minutes	
17:30 - 18:00	Masters GT Trophy	Race 1, 30 minutes	

Saturday 17 Ju	ine 2023	
08:35 - 09:05	Masters GT Trophy	Race 2, 30 minutes
09:20 - 09:45	HGPCA Race for Pre 1966 Historic Grand Prix Cars	Race 1, 25 minutes
09:55 - 10:30	Masters Gentlemen Drivers & Pre-66 Touring	Qulaifying, 35 minutes
10:45 - 11:10	Hankook NK HARC 82-90	Race 1, 25 minutes
11:20 - 11:35	Porsche	Demonstration, 15 minutes
11:40 - 11:50	Clubparade	Demonstration, 10 minutes
12:10 - 12:30	Masters Racing Legends for 1966/1985 F1 cars	Race 2, 20 minutes
12:40 - 12:55	Dutch Vintage Sports Cars Club	Demonstration, 15 minutes
13:10 - 13:35	RECO NK GT&TC 66-81 / Triumph Competition	Race 1, 25 minutes
13:50 - 14:10	F3 500 Owners Association	Race 1, 15 minutes
14:20 - 14:35	Zandvoort 75 years	Demonstratoin, 15 minutes
14:50 - 15:15	Historic Formula 2	Race 1, 25 minutes
15:30 - 16:10	Masters Endurance Legends	Race 1, 40 minutes
16:25 - 16:50	Historic Formula 3	Race 1, 25 minutes
17:00 - 17:15	Force	Demonstration, 15 minutes
17:30 - 18:10	Masters Sports Cars Legends	Race 1, 40 minutes
18:20 - 18:35	Dutch Vintage Sports Cars Club	Demonstration, 15 minutes

Sunday 18 June 2023			
08:10 - 09:40	Masters Gentlemen Drivers & Pre-66 Touring	Race, 90 minutes	
09:50 - 10:05	Dutch Vintage Sports Cars Club	Demonstration, 15 minutes	
10:20 - 10:45	Historic Formula 2	Race 2, 25 minutes	
11:00 - 11:40	Masters Endurance Legends	Race 2, 40 minutes	
11:50 - 12:05	Zandvoort 75 years	Demonstration, 15 minutes	
12:10 - 12:25	Porsche	Demonstration, 15 minutes	
12:40 - 12:55	F3 500 Owners Association	Race 2, 15 minutes	
13:15 - 13:35	Masters Racing Legends for 1966/1985 F1 cars	Race 3, 20 minutes	
13:45 - 13:55	Clubparade	Demonstration, 15 minutes	
14:10 - 14:35	HGPCA Race for Pre 1966 Historic Grand Prix Cars	Race 2, 25 minutes	
14:45 - 15:00	Force	Demonstration, 15 minutes	
15:15 - 15:40	Historic Formula 3	Race 2, 25 minutes	
15:55 - 16:35	Masters Sports Cars Legends	Race 2, 40 minutes	
16:45 - 17:00	Dutch Vintage Sports Cars Club	Demonstration, 15 minutes	
17:15 - 17:40	RECO NK GT&TC 66-81 / Triumph Competition	Race 2, 25 minutes	
17:55 - 18:20	Hankook NK HARC 82-90	Race 2, 25 minutes	



#### Some wise words to begin with

The cars we drive have few inherent safety features. Accidents not only destroy originality but also put at risk the concessions under which we are allowed to race. Racecar drivers are therefore required to drive in a sportsmanlike and considerate fashion, in particular avoiding contact and not indulging in aggressive driving tactics.

#### **Circuit address and contacts**

Circuit Zandvoort Burgemeester van Alphenstraat 108 2041 KP Zandvoort

Paddock coordinator:	0031 6 47 10 43 97	Aad Meijer
HARC coordinator:	0031 6 53 31 05 79	Donovan Wolfrat
Duty Mananger:	0031 6 31 53 46 34	
Sporting coordinator:	0031 6 18 14 56 21	Menno Weeda
Front desk:	0031 23 5 740 740	

#### **Arrival times teams**

Vehicles UNDER 3.40 meters can use the main entrance of the circuit and go under the tunnel to the paddock. Vehicles OVER 3.40 meters take the main entrance and cross the track at the right hand side of the tunnel to the paddock. Please see plan on the next page.

Arrival all competitors:

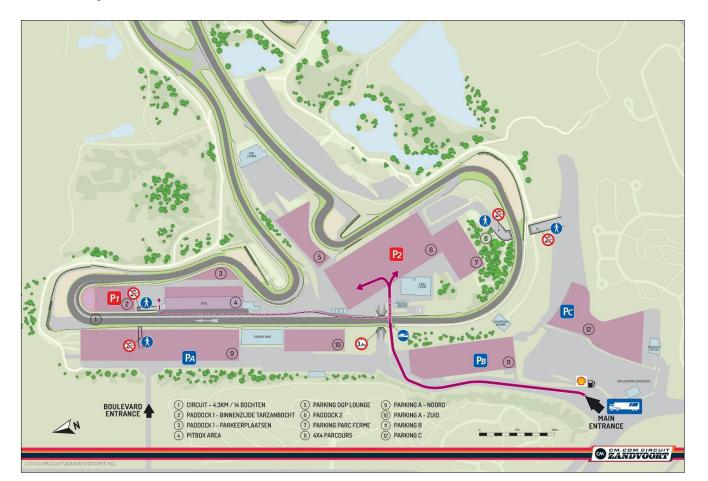
Thursday 15 <sup>th</sup> of June	
Vehicles UNDER 3.4 meter	Arrival from 08:00 - 22:00
Vehicles OVER 3.4 meter	Arrival from 08:00 - 22:00
Friday 16 <sup>th</sup> of June	
Vehicles UNDER 3.4 meter	Arrival from 07:00 - 13:00
Vehicles OVER 3.4 meter	Arrival from 07:00 - 07:30

Routing vehicles over 3.4 meter on the next page





Routing vehicles over 3.4 meter



## **Collection of documents / licence control**

Location: Paddock Office, Parking C

Every driver has to pass licence check before entering the track. Make sure you bring all relevant documents. You will receive an envelope with:

- Wristbands to enter the event
- Parking A ticket (car)
- Latest event information

#### Scrutineering

**<u>Cars</u>**: All cars have to be checked for safety. For time and location, please see time schedule. Cars are only allowed to enter the track after they successfully past scrutineering.

**Equipment**: All driver equipment (helmet, HANS, overall, underwear etc), has to be checked for safety. A special desk dedicated for the check of all driver equipment can be found in the scrutineering bay. The equipment has to be conform FIA Appendix L. Time: Thursday 15<sup>th</sup> of June 12:00 – 21:00. Drivers are only allowed to enter the track after they successfully past equipment check.





## **Drivers Briefing**

Mandatory! For time, see detailed time schedule. Location: <u>Drivers Briefing Room, next to</u> <u>Media Centre</u>, above pit garage 0 (first stairs behind pit garages). No or late attendance will be fined by the Stewards with € 250,00.

## **Supplementary Regulations**

Will be send to the teams in a separate email.

## **Petrol and Diesel**

Available at the Shell station at the main entrance of the circuit, NO CASH, pin and Mastercard only.

### Timekeeping

Transponders are available at license check / collection of documents, Thursday 12:00 – 21:00 and Friday 07:00 – 10:00, Paddock Office, Parking C. Your racing licence will be the deposit, rent is € 25,00.

### Garages

Garages are only available for selected Masters series teams through your championship coordinator. No trucks, trailers or any other vehicles are allowed directly behind the garages. Masters trucks are placed on the paddock located inside Turn 2, across the garages.

#### Trailers, race cars, motorhomes and private cars

Only race cars are allowed on the paddocks. Private cars can be parked at <u>parking A</u> (Parking behind Grand Stand).

After unloading, trailers and transporters trailers must be moved from the paddock and can be parked at the trailer parking on Parking C.

#### Entry to the event

All teams will receive bracelets to enter the event in the drivers envelope at the collection of documents / license control. Teams will also receive either 1 or 2 (different per championship) car parking tickets for personal cars on Parking A.

<u>Paddock Parking Tickets are only available through the paddock coordinator</u>. Teams will NOT receive the Paddock Parking Tickets in their envelope at licence check. Paddock Parkings are only available for a limited number of support vehicles, <u>no personal cars are</u> <u>allowed on the paddocks</u>.





### Results and live timing during the race weekend

During the weekend, all results and live timings can be found at the following website: <u>www.raceresults.nu</u>.

#### **Team tents**

Teams are allowed to break down their tents from <u>Sunday the 18<sup>th</sup> of June 18:00 o'clock</u>.

Paddock 1 / garages must be empty on Sunday the 18th of June 21:00 o'clock

Paddock 2 must be empty on Monday the 19th of June 08:00 o'clock

#### Media

For accreditation: <u>https://www.circuitzandvoort.nl/en/press-media/</u>

#### WIFI

CZ\_Public : CZ=Zandvoort@22

### **Tag Heuer stickers**

All competitors / race cars will receive 2 stickers from our sponsor Tag Heuer. Touring cars must carry the stickers on both doors, formula cars must carry the Tag Heuer sticker on the nose of the car. Stickers will be available at the scrutineering bay.

#### Want to work-out?

We have a fully Technogym equipped fitness box in VIP-lounge 6, powered by Technogym. It's even possible to hire a personal trainer. If you want to have a nice workout during the weekend, please send an email to <u>menno@circuitzandvoort.nl</u> with your preferred date and time.





## Going on and off the track for Quali's and Races

The routing to go on and off the track for race cars and mechanics is different for every championship, see also paddock maps at the end of this document.

#### **Race Cars**

<u>Championship</u>	Cars on track	Cars off track
Masters Racing Legends F1 Masters Sports Car Legends	Garage 0 / Pit Lane Garage 0 / Pit Lane	Marshal Post 13 Marshal Post 13
Masters Endurance Legends	Garage 0 / Pit Lane	Marshal Post 13
Masters GM Drivers & Pre-66	Marshal Post 13	Marshal Post 13
Masters GT Trophy	Garage 0 / Pit Lane	Marshal Post 13
Historic Formula 3	Marshal Post 13	Marshal Post 13
Historic Formula 2	Marshal Post 13	Marshal Post 13
HGPCA Race for Pre 1966	Marshal Post 13	Marshal Post 13
F3 500 Owners Association	North Gate	Pit Lane / North Gate
RECO NK GT&TC / Triumph	Marshal Post 13	Marshal Post 13
Hankook NK HARC 82-90	Marshal Post 13	Marshal Post 13

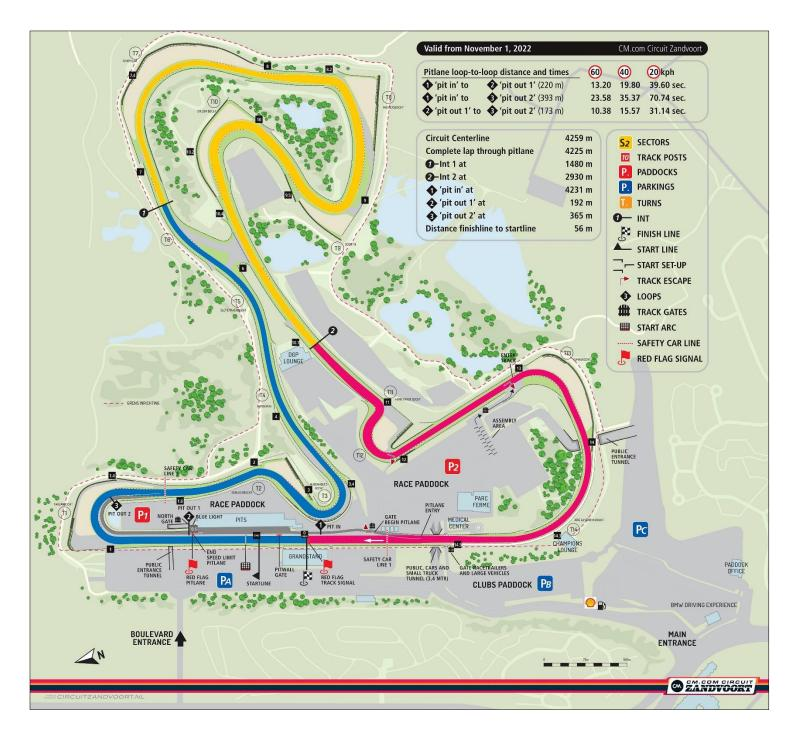
## **Mechanics and trollies**

<u>Championship</u>	Mechanics on track	Mechanics off track
Masters Racing Legends F1 Masters Sports Car Legends	Pit entry Gate / Pit Lane Pit entry Gate / Pit Lane	Pit Lane / North Gate Pit Lane / North Gate
Masters Endurance Legends	Pit entry Gate / Pit Lane	Pit Lane / North Gate
Masters GM Drivers & Pre-66	Pit entry Gate / Pit Lane	Pit Lane / North Gate
Masters GT Trophy	Pit entry Gate / Pit Lane	Pit Lane / North Gate
Historic Formula 3	Pit entry Gate / Pit Lane	Pit Lane / North Gate
Historic Formula 2	Pit entry Gate / Pit Lane	Pit Lane / North Gate
HGPCA Race for Pre 1966	Pit entry Gate / Pit Lane	Pit Lane / North Gate
500 Owners Association	Garage 0	Pit Lane / North Gate
RECO NK GT&TC / Triumph	Pit entry Gate / Pit Lane	Pit Lane / North Gate
Hankook NK HARC 82-90	Pit entry Gate / Pit Lane	Pit Lane / North Gate





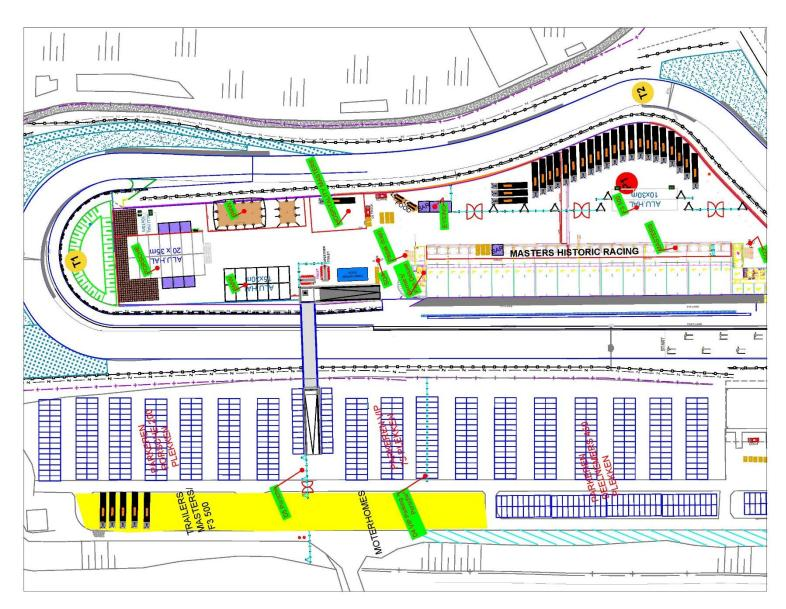
## Plan sectors, distances, marshal posts CM.com Circuit Zandvoort







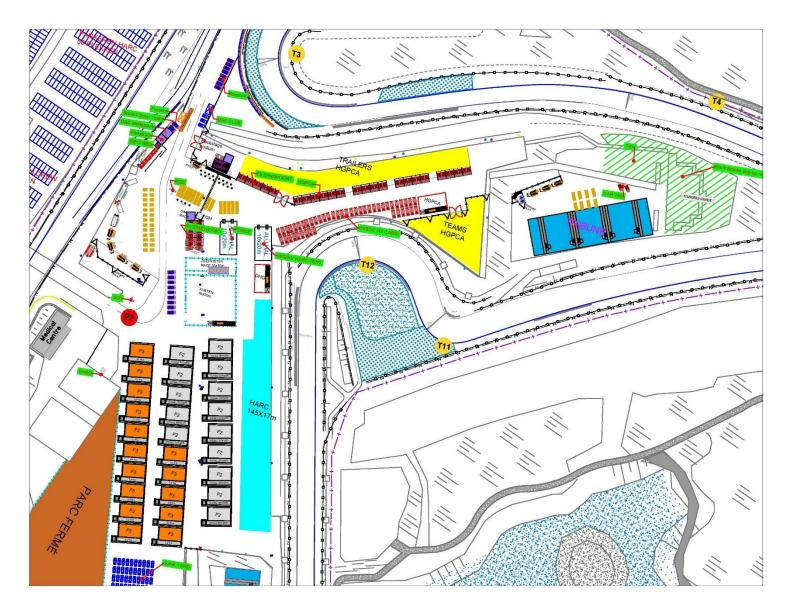
## Paddock Plans PADDOCK 1







### Paddock Plans PADDOCK 2







## Grand Prix Parade to the center of Zandvoort Saturday June 17th

The organization of the Historic Grand Prix Zandvoort invites all the drivers to participate in the Grand Prix Parade on Saturday the 17<sup>th</sup> of June 2023.

With this parade we go back to the old days of Formula 1 when the cars would be parked overnight in Zandvoort town.

Important: Only pre-registered cars are allowed to join the parade!

You can collect your sticker for participation on Saturday the 17<sup>th</sup> of June between 10:00 and 17:00 at the HARC hospitality on Paddock 2. The minimum age is 18 years old.

Line up at 19:30 o'clock at the assembly area on Paddock 2. The parade will leave at 20:00 o'clock to the center of Zandvoort. The group will return to the circuit around 21:00. Going back to the circuit is only allowed under the guidance of an official rescue car.







## Paddock and Environmental regulations

#### Gas

- Gas cylinders must be secured to prevent them from falling over and being driven into.
- Gas cylinders may not be placed close to inflammables.
- A battery of gas cylinders may only include a maximum of five cylinders.
- Gas cylinders may not be placed in the open air.

## Inflammables

- Fuel and oil cans must be secured to prevent them from falling over and being driven into.
- Fuel and oil cans must be placed in a drip tray in which the content of the cans can be caught when a leak occurs!
- Fuel and oil cans may not be placed in areas accessible to the general public.
- Fuel and oil cans may not be placed in the open air.
- Fluid storage barrels must carry an adequate indication of the fluid they contain. Re-fuelling
- During re-fuelling of the car, a large-sized drip cloth must be placed underneath the car and the re-fuelling system.
- Pouring of fluids from one can into another may only be done in a drip tray.
- Re-fueling is only allowed in the presence of two fire extinguishers

#### Water

- Any waste water may only be disposed of in a drain and may by no means be disposed of in the paddock.
- Cleaning of cars or other objects in the paddock is not allowed.

#### Waste

• Any waste must be disposed of in designated waste bins. • Waste oil must be disposed of separately in designated oil containers. Oil barrels may by no means be left behind in the paddock. Fire prevention requirements

## Approval

- In case that more than 150 persons are present in an awning, an application for an approval of "fire proof use" has to be made to the Zandvoort fire brigade.
- In every awning, there must be sufficient extinguishing material in order to be able to extinguish a major fire.





ZANDVOORT

## Parking

- Parking, at any time, must be done within the white lines in the paddock.
- Exit gates etc. must be kept free and may not be blocked by vehicles or other obstacles
- No scooters, cars or any other objects may be placed in front of the stairways towards the VIP gallery.

### **Paddock Traffic**

- The maximum speed for any vehicle in the paddock is walking speed.
- The minimum age of a driver of a vehicle is 16 years

## Asphalt

• No holes or slides may be made into the asphalt. For any hole that is being drilled, the person responsible will be given a fine of 50 Euros.

### **Pit garages**

• Upon departure, no waste or stickers may be left behind in the pit garage. In case of non-compliance, the deposit will not be returned or a fine will be imposed.

#### Drones

• It is strictly prohibited to make use of a drone without permission of the circuit media coordinator.

Maybe most important of all: ENJOY YOUR RACING WEEKEND!

